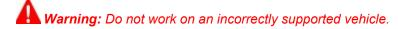
## Gearbox Fluid - Large Rear Drive Unit (Remove and Replace)

FRT No: 40300102

Warning: If the vehicle has air suspension, activate "Jack" mode on the touchscreen before raising and supporting the vehicle.

## **Drain & Refill**

1. Raise and support the vehicle (refer to procedure).




2. Remove the mid aero shield (refer to procedure).

**Note:** The fluid should only be drained when the transmission is warm.




- 3. Position a container to collect the fluid.
- 4. Clean the area around the filler plug.
- 5. Remove the filler plug.



6. Remove the drain plug and allow the liquid to drain into the container.

Note: Allow the fluid to drain completely before continuing this procedure.



- 7. Clean and install the drain plug (torque 28 Nm).
- 8. Fill the drive unit with the correct amount of proper fluid:
  - Use the fluid specified in General Information > Fluids and Capacities > Fluids .
  - Use the amount specified in General Information > Fluids and Capacities > Fluid Capacities .

Caution: Do not fill to the bottom of the filler plug opening. Use exactly the specified amount of fluid.

- 9. Install the filler plug (torque 28 Nm).
- 10. Install the mid aero shield.
- 11. Lower the vehicle.